

0805 Package SMT Red LED

VS 47H8

Description

The major breakthrough in VS 47H8 is Red color emitted, package in dimension L x W x H, 2.0 x 1.25 x 1.1 mm. The dice used in this series is AlGaInP material rather than the conventional GaP and GaAsP/GaP. The advantages of AlGaInP are low power consumption and obtaining high luminous intensity under low current driving condition. The Wavelengths and Luminous Intensities of this series are grouped under 20mA for uniformity. These LED are suitable for multiple usages in series connection applications.



Applications

- Industrial control systems signal indicator
- Automotive features
- Front panel indicator
- Status indication





Electronic Optical Characteristics (at 20mA):

Part Number	Emitted Color	λ (nm)		Lens	lv(mcd)		View	VF	(V)
Fait Number	Ellitted Color	λd	λр	Color	Min.	Тур.	Angle	Тур.	Max.
VS 47H8	Red	624	632	Clear	35.5	56	140	2.0	2.4

Absolute Maximum Ratings (at Ta=25°C)

P _D (mW)	IFP(mA)	IF(mA)	Iron Solder (℃)	IR (uA)@V _{R=} 5V	Topr(℃)	Tstg(℃)
60	100*	25	350 ± 5 for 3 sec.	10	-40~+85	-40~+100

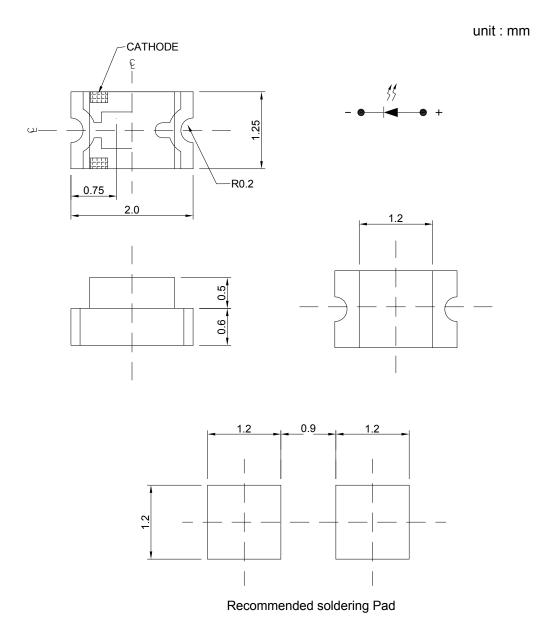
Note: Please take note the Absolute Maximum Rating values. Any operation beyond the specify ratings in this table will result degradation of LED life-span and may cause LED to fail.

*IFP: Peak Forward Current under 1/10 duty, 1KHz condition

Version: 2.0 Spec: VS 47H8 Page 1 of 5



Package Dimension:



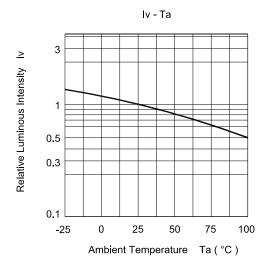
Notes:

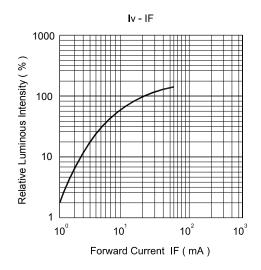
- 1. All dimensions are millimeters.
- 2. Tolerance is \pm 0.2mm unless otherwise specified.
- 3. Specifications are subject to change without notice.

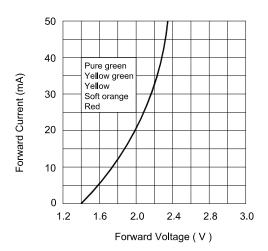
Version: 2.0 Spec: VS 47H8 Page 2 of 5

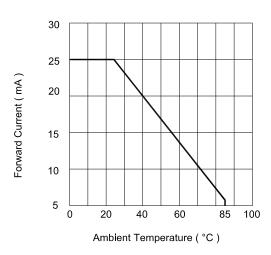


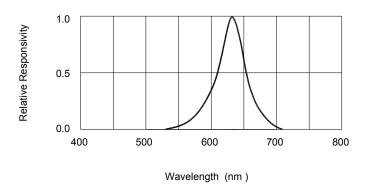
Optical Characteristics Curves





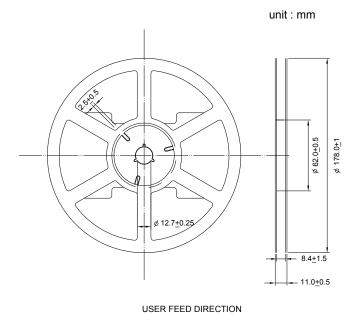






Version:2.0 Spec: VS 47H8 Page 3 of 5

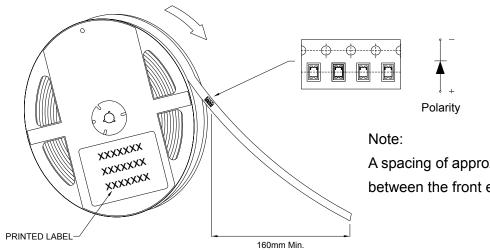
Reel Dimension:



Note:

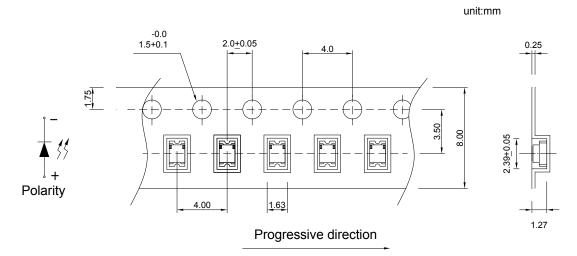
Available in 8mm carrier tape on 178mm diameter reels. (3000 pieces)





A spacing of approximately 160mm between the front edge of tape

Tape Dimension:



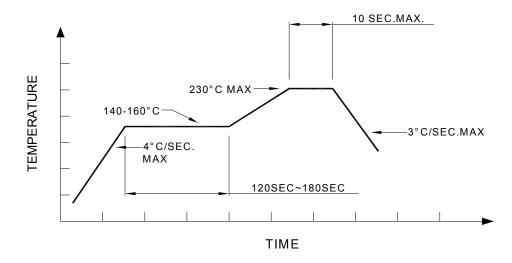
Version:2.0

Spec: VS 47H8

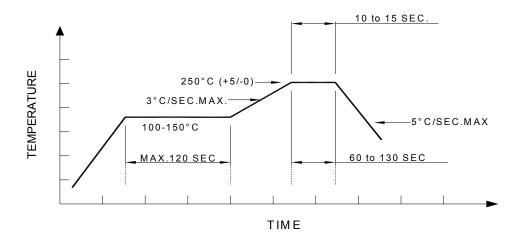
Page 4 of 5



Recommended re-flow soldering profile:



Recommended Pb-free re-flow soldering profile:



Note:

All the specifications listed in this data sheet are suitable for general electronic equipment, office equipment and communication devices. Kindly consult Sales Representatives for specific reliabilities request, Forward Voltage, Luminous Intensity, Wavelength, Radiant Power or Viewing Angle.

Version: 2.0 Spec: VS 47H8 Page 5 of 5