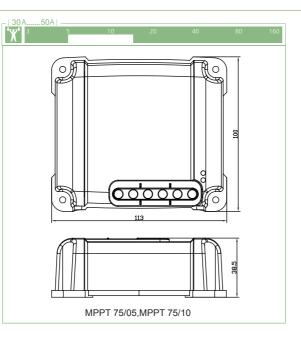
# **p** fangpusun





# fangpusun solar charge controller MPPT 75/05, MPPT75/10, MPPT100/15

### Untra-fast Maximum Power Point Tracking (MPPT)

Especially in case of a clouded sky, when light intensity is changing continuously, an ultra fast MPPTcontroller will improve energy harvest by up to 30% compared to PWM charge controllers and by upto 10% compared to slower MPPT controllers.

#### Load output

Over-discharge of the battery can be prevented by connecting all loads to the load output. The load outputwill disconnect the load when the battery has been discharged to a pre-set voltage.

Alternatively, an intelligent battery management algorithm can be chosen: see Battery Life.

The load output is short circuit proof.

Some loads (especially inverters) can best be connected directly to the battery, and the inverter remote connected to the load output. A special interface cable may be needed, please see the manual.

#### Battery Life: intelligent battery management

When a solar charge controller is not able to recharge the battery to its full capacity within one day, the result is often that the battery will continually be cycled between a 'partially charged' state and the 'end of discharge' state. This mode of operation (no regular full recharge) will destroy a lead-acid battery within weeks or months.

The Battery Life algorithm will monitor the state of charge of the battery and, if needed, day by day slightly increase the load disconnect level (i.e. disconnect the load earlier) until the harvested solar energy issufficient to recharge the battery to nearly the full 100%. From that point onwards the load disconnect level will be modulated so that a nearly 100% recharge is achieved about once every week.

Programmable battery charge algorithm

See the software section on our website for details

Day/night timing and light dimming option

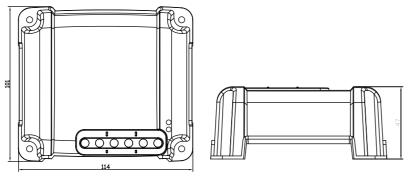
See the software section on our website for details

#### Programming, real-time data and history display options

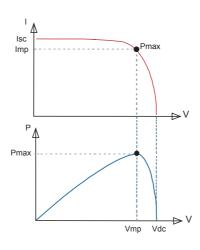
- Modern Apple and Android smartphones, tablets, macbooks and other devices: see the VE.Direct Bluetooth Smart dongle and the MPPT app discovery sheet for screenshots.

#### - ColorControl panel Certificates

- → Compliant with European Standards (CE) → RoHS compliant
- → SGS
- → ISO 9001
- → Made in China



Fangpusun charge controller	MPPT75/05	MPPT75/10	MPPT100/15
System voltage	12/24 V Auto Select		
Maximum output current	5A	10A	15A
Maximum PV power, 12V 1a,b)	70 W	135W	200W
Maximum PV power, 24V 1a,b)	135 W	270W	400W
Maximum PV open circuit voltage	75 V 100 V		
Maximum efficiency	98 %		
Selfconsumption	10 mA		
Charge voltage 'absorption'	Default setting:14,4 V / 28.8 V (adjustable)		
Charge voltage 'float'	Default setting:13,8 V / 27,6 V(adjustable)		
Charge algorithm	multi-stage adaptive		
Temperature compensation	-16 mV / °C resp32 mV / °C		
Continuous/peak load current	15A/50A		
Low voltage load disconnect	11,1V / 22,2V or 11,8V / 23,6V or Battery Life algorithm		
Low voltage load reconnect	13,1V / 26,2V or 14V / 28V or Battery Life algorithm		
Protection	Battery reverse polarity (fuse)/Output short circuit / Over temperature		
Operating temperature	30 to +60°C (full rated output up to 40°C)		
Humidity	95%,non-condensing		
Data communication port	VE.Direct See the data communication white paper on our website		
	ENCLOSURE		
Colour	Blue (RAL 5012)		
Terminals(fine / single wire)	6mm ²/AWG10		
Protection category	IIP22 (connection area)		
Weight	0.3	5 kg	0.5kg
Dimensions (X x Y x Z)	100 x 11	3 x 38.5 mm	101 x 114 x 47 mm
	STANDARD	S	
Safety	EN/IEC 62109		
1a) If more PV power is connected, the c 1b) PV voltage must exceed Vbat + 5V for			· 1V



## Maximum Power Point Tracking

#### Upper curve:

Output current (I) of a solar panel as function of output voltage (V).

The maximum power point (MPP) is the point Pmax along the curve where the product I x V reaches its peak.

#### Lower curve:

Output power P = I x V as function of output voltage.

When using a PWM (not MPPT) controller the output voltage of the solar panel will be nearly equal to the voltage of the battery, and will be lower than Vmp.